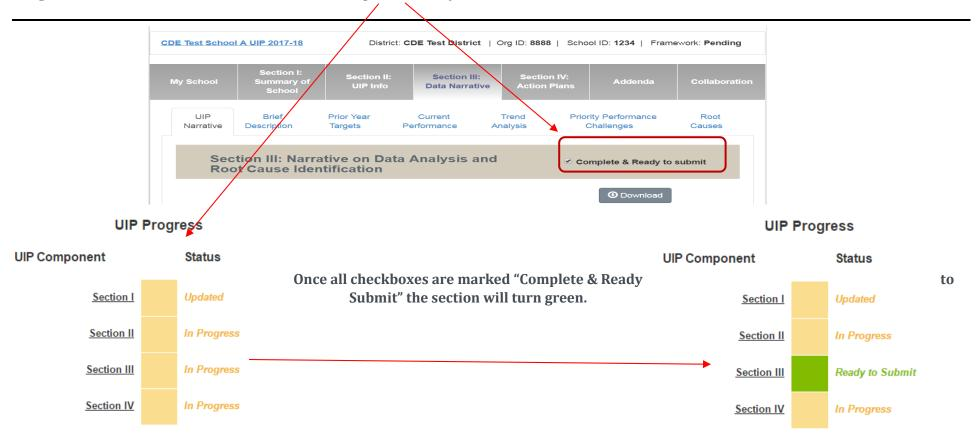


## **Online Submission Guidance**

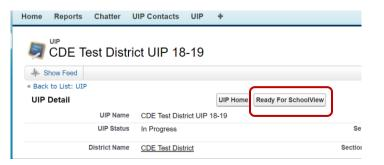
UIP Online System Login: <a href="https://cdeapps.cde.state.co.us/index.html">https://cdeapps.cde.state.co.us/index.html</a>

UIPs are Publically Posted on SchoolView: <a href="http://www.cde.state.co.us/schoolview/performance">http://www.cde.state.co.us/schoolview/performance</a>

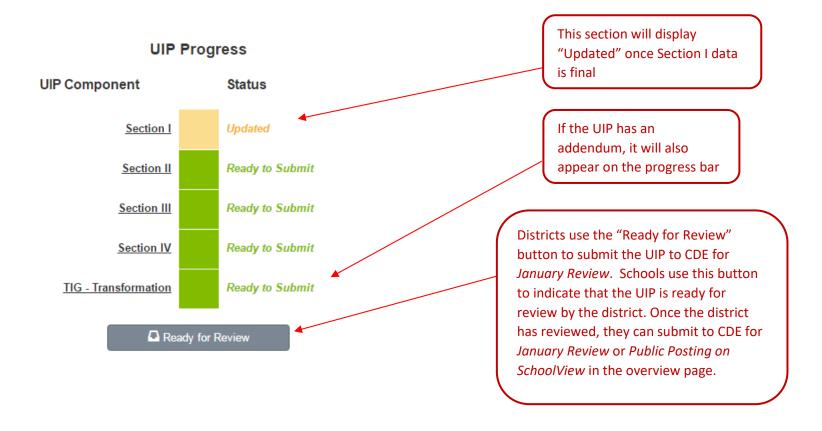
1. As the school or district completes their UIP, the 'UIP Progress' bar indicates the author's progress through each section. To turn a section green, the author will mark each checkbox "Complete & Ready to Submit".



DISTRICT SUBMISSION: Once section I is marked as "updated" and all other sections are green, the UIP is ready to be submitted. The district then hits the "Ready for SchoolView" button on the district overview page.

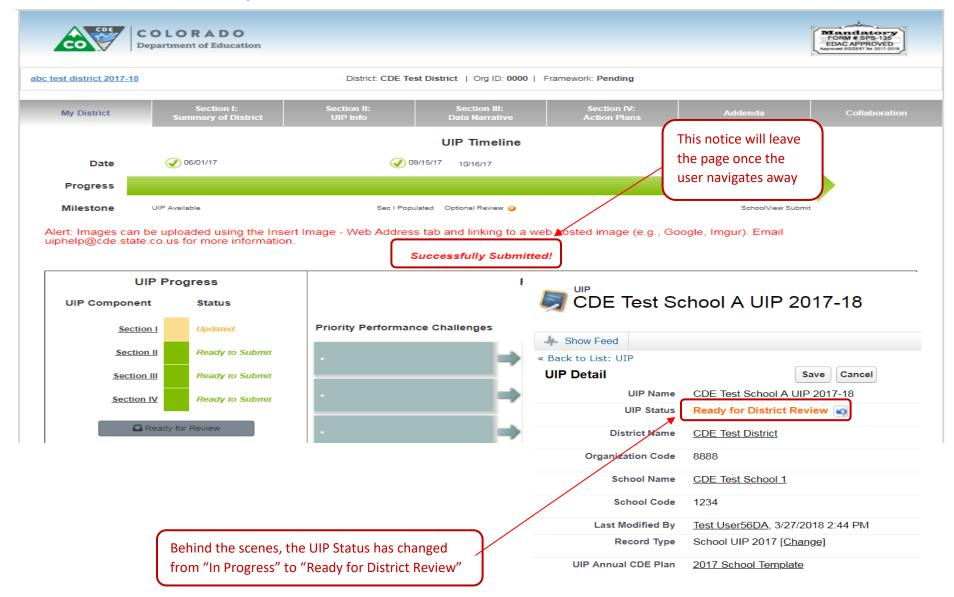


SCHOOL SUBMISSION: Once all sections are green, school users push the "Ready for Review" button. This will change the UIP status to "Submitted to District for Review." Once a school pushes "Ready for Review" the district can review the plan and submit the UIP using the "Ready for SchoolView" button on the district overview page or "Schools Ready for District Approval" dropdown.



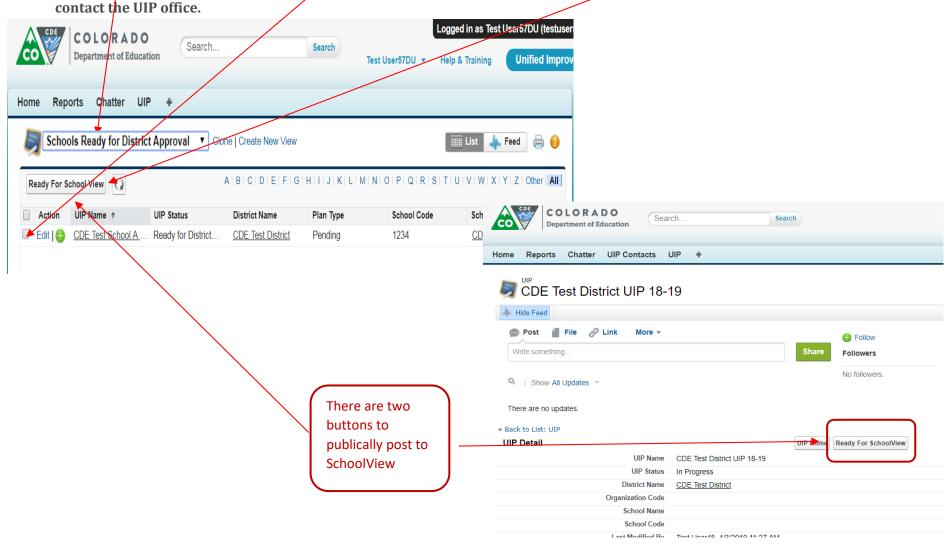
## Successfully Submitted

Once the author pushes "Ready for Review" and the UIP is complete, the page will display "Successfully Submitted!" There is no limit on how often a school or district can hit "Ready for Review."

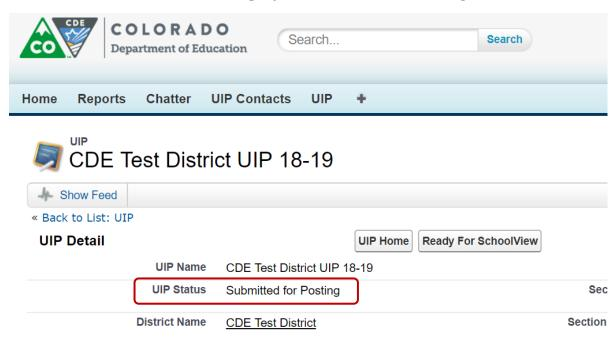


## To submit a school or district for public posting on SchoolView (all schools and districts):

2. Once the school (traditional or AEC) has completed the UIP and clicked "Ready for Review", the school will appear in either the "Schools Ready for District Approval" or "AECs Ready for District Approval" UIP tab dropdown. The district can now review the UIP, then submit publically to SchoolView by checking the box next to the school name, then clicking the "Ready for School View" button at the top of the screen. District UIPs will appear in the "District Dashboard" view dropdown, and can be submitted the same way. To view the change, hit 'refresh'. Every time the UIP is updated, hit "Ready for SchoolView" again to publically post. If the district submits a UIP on accident,



## Submitted UIP Status will disaplay "Submitted for Posting"



If you have any questions, please contact the UIP Team:

(administrative, system, navigation questions)

Lisa Steffen

Steffen L@cde.state.co.us

303-866-6676

720-498-3020 (cell)

Kirby Stein

Stein\_K@cde.state.co.us

303-866-6108

(UIP process)

Jen Morgan

Morgan J@cde.state.co.us

Erin Loften

Loften E@cde.state.co.us